Narking and



Fast and easy egg marking and coding

Integration partners

MOBA



SEALTRONIC

Trouble-free- startup, every time

Industrial Inkjet Printer

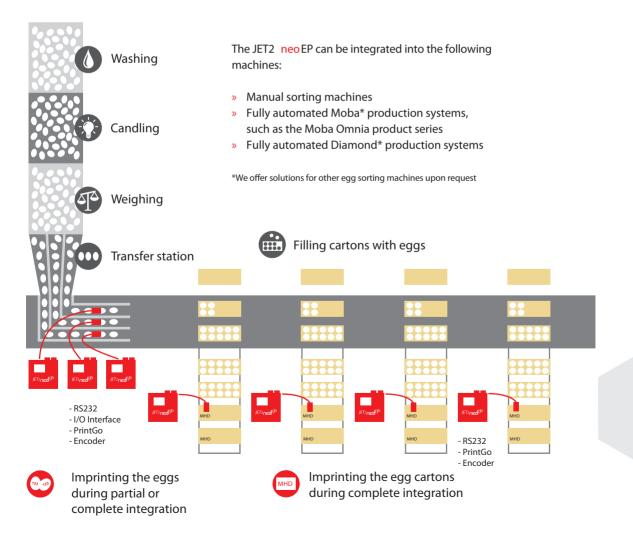


Clear reasons...

... for why the LEIBINGER JET2 neo EP is the optimum solution for marking and coding eggs and egg cartons.

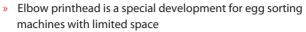
Compatible with egg sorting and packaging machines from the leading manufacture MOBA (Moba Group)

- » Easy and complete integration with plug and play connection
- » Approved installation kits for Moba and Diamond egg sorting machines
- » Automatic creation and modification of print jobs using the egg sorting machine' s control system or a manual solution at the printer
- » Accurate printing for each egg
- » Highly accurate printing on the egg or egg carton
- » Central print data management
- » Best before date and other variable data are updated automatically
- » Option to mark and code the packaging before or after filling it
- » Marking and coding imprint can be changed conveniently in the event of multiple customers





Imprinting the top of eggs is even possible in tight spaces



- » Enables integration of the JET2 neo EP for imprinting the eggs from above (imprinting the top)
- » Very short printhead length: 7.48"
- » Innovative, space-saving design: 90° angle transition to the umbilical
- » Equipped with the tried-and-tested, automated Sealtronic nozzle seal!



Using just one type of technology to imprint both eggs and egg cartons

- » Synergy effects during operation as a result of a uniform system as well as for marking and coding the eggs and the cartons
- The red, blue and green inks are clearly legible on white and brown shells
- » Marking and coding position flexibility on the egg (from pole to pole, from top/bottom or from the sides)
- » Excellent legibility on all packaging materials (carton/paper, plastic, foam, shrink wrap)
- » Marking and coding position flexibility on the carton



Decreasing costs per egg and carton

- » Marking and coding up to 252000 eggs/hour with 8 lanes and 8 printers (= 30000 eggs/hour with a single-lane printer) at the maximum speed of the egg sorting machines
- » CIJ printing is more cost-effective than labeling the cartons
- » Free lifetime software updates
- » Highest level of energy efficiency
- » No solvent consumption during production shutdowns thanks to Sealtronic
- » Very low solvent consumption during marking
- » Long service intervals, cost transparency
- » Low maintenance costs, no replacement of expensive modules
- » No external compressed air, no air filters



As easy to operate as your PC at home

- » Colorful 5.7" touchscreen display
- » Intuitive, clear menu guidance
- » Windows-based user interface with typical functions, such as drag and drop
- » User-defined buttons for direct access





Safe production and reliable planning thanks to the automatic Sealtronic nozzle seal

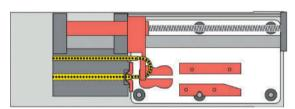
- » No drying out of ink in the printhead!
- » Ready to print in 1 minute even after long production shutdowns
- » Always a clean start-up and maximum availability
- » No daily service work
- » No rinse cycles

Trouble-free-startup
every time

LEIBINGER printhead with nozzle seal

Shut down process

The gutter is moved to the nozzle automatically when shutting down the printer, forming a hermetically sealed, airtight circuit. The result: 100% secure protection from ink drying out!

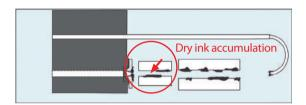


Switched-off LEIBINGER printer

Conventional printhead without nozzle seal

Shut down process

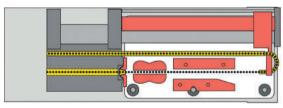
Nozzle and gutter remain open. The residual ink is exposed to the air unprotected and dries out. This causes problems the next time the printer is started.



Switched-off conventional printer

Startup process

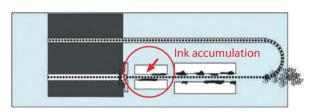
First, the ink begins to flow in the sealed circuit creating a stable ink stream. The gutter then opens automatically. This happens within a few seconds and guarantees a fast and error-free start. The printhead remains absolutely clean in this process.



LEIBINGER printer after the startup process

Startup process

The conventional design causes an unstable startup of the jet. The result: the printhead gets dirty regularly and thus drop charging is degraded right from the start.



Conventional printer after the startup process



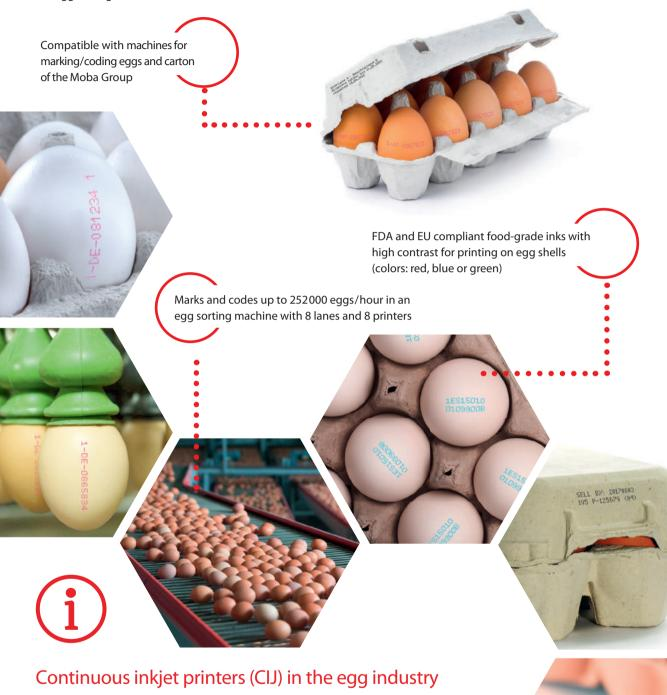
Product quality that speaks for itself

- » German brand quality 100% developed & produced in Germany
- » Robust printhead & high-quality stainless steel housing
- » State-of-the-art hardware and software
- » Premium industrial product
- » Decades of experience & competence



Millions of eggs - one optimum marking and coding solution

The LEIBINGER JET2 neo EP continuous inkjet printer is the easy and reliable marking and coding solution for standard applications in the egg industry. The JET2 neo EP reliably marks and codes eggs and egg cartons within the egg sorting machines.




LEIBINGER CIJ printers label every possible product, material and surface without making contact, using fixed and variable data while production is in progress.

Why use CIJ technology to mark and code egg shells and egg cartons?

The continuous inkjet printer printhead can be flexibly installed in all directions and thereby enables full flexibility for positioning the mark/code. Thanks to the non-contact printing, different sized eggs can be marked/coded without readjusting the printhead. FDA and EU compliant food-grade inks ensure there are no health hazards from marking and coding the eggshells. CIJ marking and coding also provides excellent legibility on all egg carton materials and is significantly more cost-effective than labeling, for example. The marking and coding process is greatly simplified thanks to the complete plug-and-play integration in egg sorting machines. That makes CIJ technology the only complete economical solution for marking and coding eggs and egg cartons. Additional synergy effects arise from establishing a uniform coding system for all production steps.









- Printing height 0.047" 0.47", depending on nozzle size and head type
- Country and industry specific fonts, e. g. Arabic, Cyrillic, Chinese, Persian
- Fonts: from 5x5 to 24x18 dots, special fonts, tower printing
- Multiline fonts (1 to 3 lines)
- Fonts and graphics can be free positioned and combined
- Proportional function for all fonts
- Font height and font width adjustable
- All major barcodes and DataMatrix codes (ECC200), GS1 DataMatrix (EAN /ECC)
- Time, auto -adjustable date, auto -adjustable expiration date, weekdays, calendar weeks, julian calendar, shift identification
- Replacements: all date, time and counter functions can be replaced and user - programmed
- Three individually programmable counters, consecutive numbering, production counter
- User programmable graphics / logos can be created in the integrated editor
- » Multistage contrast and bold function, print repetition, print delay, backward print, rotation/ mirroring of font, inverse, reverse and alternating prints (object -related)
- Dynamic backward printing, for traversing lines
- "External text" function (printing of external data
- Stop function after reaching predefined amount

DATA ADMINISTRATION/SECURIT

- Storage of countless jobs and graphics
- Data buffer in case of power failure
- Explorer
- Print jobs saved with printing data and machine parameters
- » Data logging
- Up- and download of jobs and graphics using USB stick
- » Job select (255 jobs selectable from external via digital inputs or by scanner)

- 5.7" color TFT touchscreen display (VGA), background
- Creating and editing of jobs during production
- Available menu languages: European languages, Arabic, Chinese, Vietnamese, Thai, Korean, Cyrillic, Persian, etc.
- Integrated graphic editor
- Alternative control using the data interface (Ethernet)
- Country specific on-screen keypad
- Operation also by mouse or keyboard
- Status display with easy -to-understand text, help function, printer status display ("traffic lights")
- Password function and service menu
- Windows based interface, WYSIWYG

- Product detector PNP / NPN 24 V
- Shaft encoder input for printing speed synchronisation (TTL 5 V, HTL 24 V, RS422 5 V)
- Digital inputs / outputs user-selectable, 5 inputs, 4 outputs
- Printer alarm, low fluid, print ready, print finished, external job selection, etc.
- USB port
- » Network, Ethernet (RJ45)

- Low maintenance, diaphragm pumps with optimized on-time
- Fully automatic viscosity and pressure control
- Thermally isolated hydraulics
- No external supply of compressed air is required
- Automatic interval function
 EcoSolv Solvent Recycling System (optional)

- Fully automatic nozzle and gutter seal "Sealtronic"
- Inkiet control Flexible umbilical, length 9.84ft or 19.69ft (optional)
- Stainless steel cabinet
- Fully automatic drop charging, drop break off
- Nozzle size: $60 \, \mu m$ and $7.0 \, \mu m$ Upside down $360 \, ^{\circ}$ assembly

- Safety switch for print head locking
- Option: Head ventilation

- Capacity of the pressureless ink and solvent tanks is 1.3
- Refillable while printing
- Automatic level control

- FDA and EU compliant food grade inks for imprinting egg shells
- Colors: red, blue and green (high contrast on white and brown eggs)
- Alcohol based inks
- Inks for marking / coding cartons
- Black ink tested and approved for food packaging (FDA)

CABINET, DIMENSIONS AND WEIGHTS

- Weight printhead: 3.30lbs
- Weight cabinet: 37.47lbs
- Protection class: IP 54

SUPPLIES AND ENVIRONMENTAL CONDITIONS

- 100 V 240 V. 50 60 Hz. max. 40 VA
- Temperature range +41°F to +113°F Relative humidity max. 90 %, non - condensing
- No external air pressure necessary

- Vision System V check, JETmotion traverse system
- Product detector, shaft encoders, printer stand, print head bracket, alarm lamps, etc.



Paul Leibinger Inc. 2702 Buell Drive STE B East Troy, WI 53120, USA Phone +1 262 642-4030 +1 262 642-4033



Errors and changes reserved.

All logos and brands used are registered trademarks or brands of the manufacturer



LOCAL DISTRIBUTOR CONTACT:



TEL.: 02 570 1749

Email: info@printmarksolution.com Website: www.printmarksolution.com